

Enhanced Studies Program

Online Application Guide



Contents

01

Application Overview

Profile

05



Contact us

02



Account creation



Course Details



How to submit an online ESP application

- 1. CHECK that you meet eligibility criteria only applications that meet eligibility criteria will be progressed.
- 2. **READ** the ESP rules and guidelines by submitting your application you are agreeing to abide by the rules and guidelines.
- **3. CHOOSE** an ESP course offering from <u>esp.uq.edu.au</u> select ONE or TWO preferences for your application. Ensure you read the Electronic Course Profile (ECP) for the course before applying. Your selection cannot be changed at a later date and applications for ineligible courses will be <u>denied</u>.
- 4. Only apply once you have **parent/guardian** as well as **school** permission the signed form must be submitted.
- 5. Follow these instructions carefully so your application is not denied.
- For any questions, email enhancedstudies@uq.edu.au



Create Account

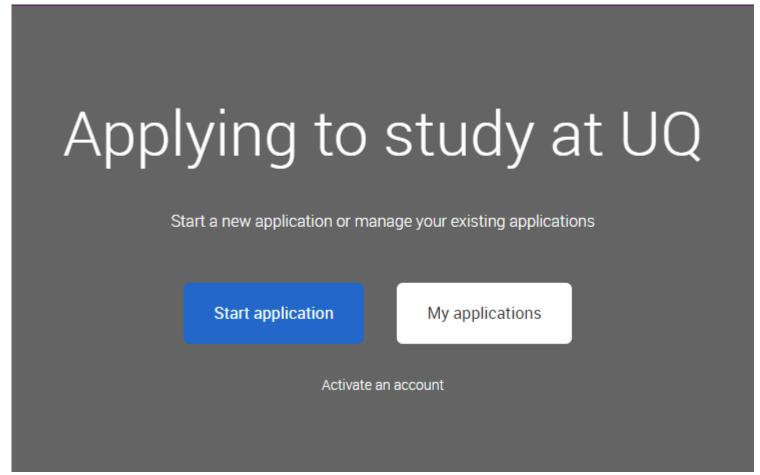
Steps for creating an online account





Create an account

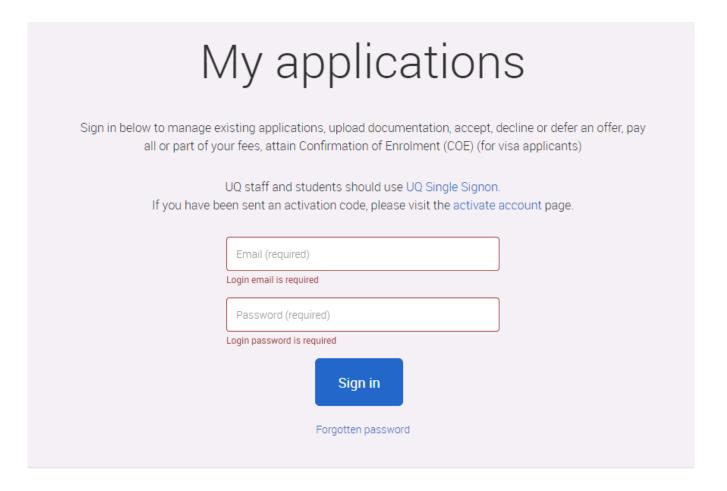
Head to apply.uq.edu.au





Create an account

Sign up using an email address





Account Profile

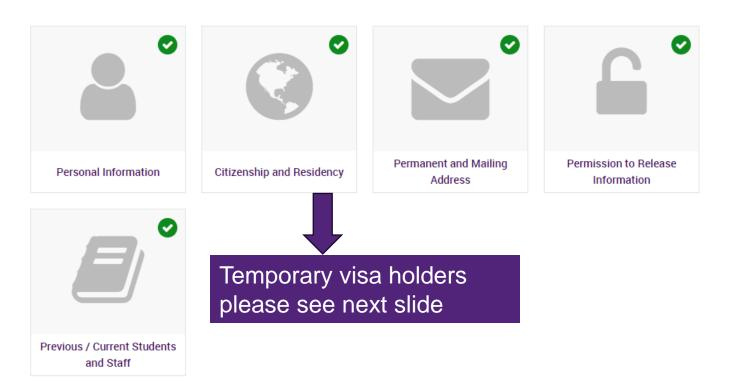
Completing your personal account profile information





Complete the profile information

Profile Information







International Students only

Citizenship and Residency

Choose your current citizenship or residency status.

Domestic

For the purposes of admission and enrolment at UQ, domestic applicants are:

- Australian citizens
- · Australian permanent residents (holders of all categories of permanent resident visas, including humanitarian visas)
- · New Zealand citizens

International

For the purposes of admission and enrolment at UQ, international applicants are:

- · Temporary residents (visa status) of Australia
- · Permanent residents (visa status) of New Zealand
- Resident or citizen of any other country

International

I require an Australian student visa

Choose this option if you will study at UQ on an Australian student visa.

I have an alternative Australian visa that allows me to study in Australia

Choose this option if you will study at UQ on another type of Australian temporary visa that you already hold.

I am an international applicant wanting to study outside Australia

Choose this option if you plan to undertake your study at UQ from a country other than Australia. For more information, check Courses and Programs.





Permission to release

Permission to Release Information

This section is compulsory for students under 18 years of age and optional for all other students. I authorise the following person(s) to access details regarding my application.





Course details

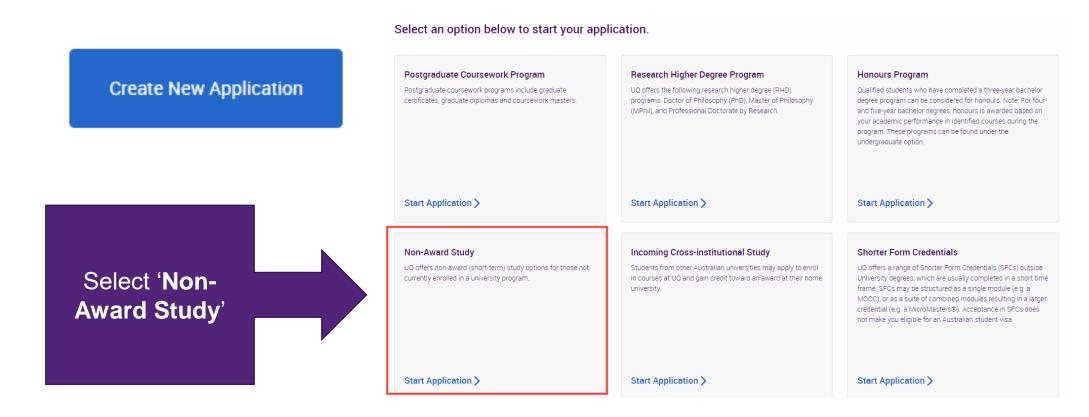
Selecting your preferences and providing required supporting documentation





Starting an application

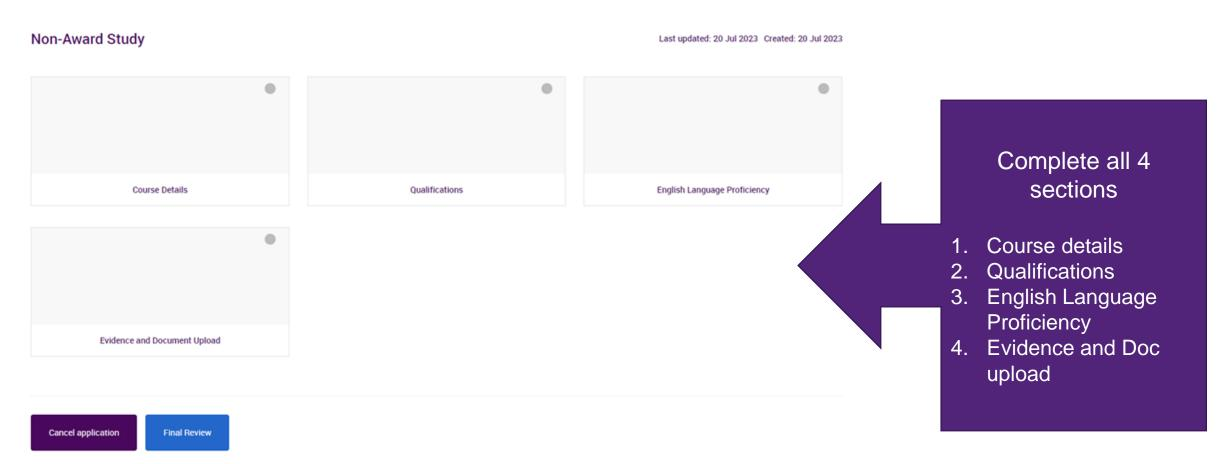
After completing your profile, click on the create new application button below it. Then select 'Non-Award study'.





Starting an application (Cont.)

Complete each section below to submit an application

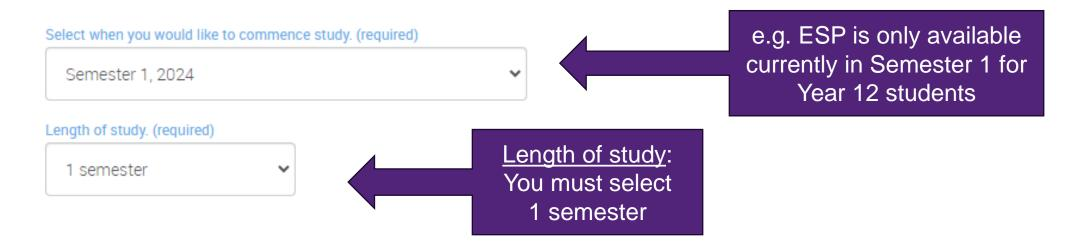




Course details

Complete the course dates information as per availability on esp.uq.edu.au

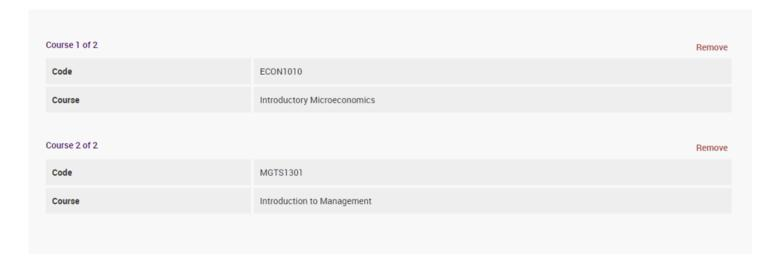
Course Details

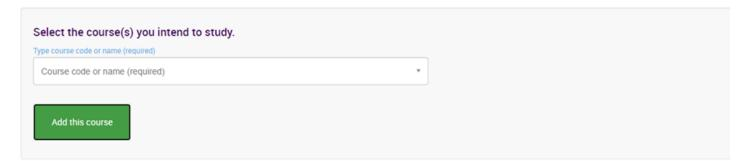




Course details (Cont.)

Select one or two preferences of eligible ESP courses





Apply for eligible courses only:

While UQ's full course catalogue will be available on this portal, only applications for first two eligible courses (listed on esp.uq.edu.au) will be assessed.

Course $1 = 1^{st}$ preference Course $2 = 2^{nd}$ preference

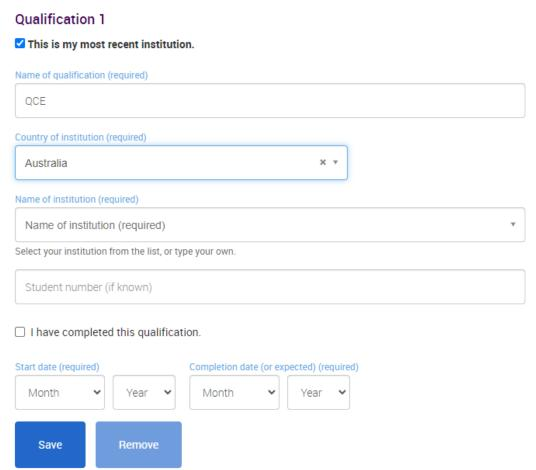
for 1 or 2 preferences



Qualifications

Complete details about your schooling

Add the details of all qualifications, whether complete or incomplete.



Name of qualification: QCE or IB

Name of institution: Your school



English Language Proficiency

Complete each section below first before selecting the course

English Language Proficiency

How do you intend to demonstrate that you meet the University's English Language Proficiency requirements? Select all options that apply to you. At least one option from this section must be selected. I am from an English speaking background. I have achieved (or will achieve) a passing grade in Queensland Senior English, or an Australian or overseas equivalent. Overseas equivalent course must be completed within the 5 years immediately prior to commencement at UQ. Details on accepted equivalent qualifications can be found here. Evidence is required via an official academic document. ☐ I have taken an English language proficiency test Test must have been taken within the 2 years immediately prior to commencement at UQ. ☐ I have registered, or intend to register, to take an English language proficiency test. I have completed a Bridging English Course at ICTE or UQ College. Evidence is required via a certificate of achievement. ☐ I have successfully completed a recognised bachelor or master degree program, or have completed at least 2 years of full time equivalent post-secondary study (at diploma level or higher), from an accredited university or institution where English was the language of instruction and assessment in the program undertaken. The final year of study to be undertaken within the 5 years immediately prior to commencement at UQ. Assessed on a case by case basis. Evidence is required via an official academic document. ☐ I have completed senior secondary schooling from a designated country* where the medium of instruction is English. *Examples of designated countries: Australia, Canada, New Zealand, Singapore, South Africa, Republic of Ireland, United Kingdom, United States. More designated countries are listed here ☐ I have worked in a primarily English-speaking professional environment for a period of 3 years or more immediately prior to commencement at UQ. Assessed on a case by case basis. Evidence is required via letters of employment stating the dates of employment and the position held, and that the work was undertaken in a primarily English-speaking environment.

If you are undertaking Qld Senior English, please select that option.



Evidence and Document upload

Provide your 1) most recent report card and 2) signed permission form

Evidence and Document Upload You may provide scanned copies of your original documents. . You must retain your original supporting documents for the duration of your studies at UQ. You may be requested, at any time throughout your studies, to provide original documentation for verification. Failure to provide the original documents for verification when requested may result in withdrawal of the offer of a place, cancellation of enrolment and, where relevant, rescinding of any awards conferred if the qualifications used as the basis for admission are unable to be verified The following documentation is required to support your application. Evidence of passing grade in Queensland Senior English or equivalent Academic transcript including grading scale Selected Documentation 0.0MB of 25.0MB MAX Select a document to upload Please clearly name your document files (e.g. Bachelor of Science transcript) and select an evidence type from the dropdown fields. Choose file Name of evidence type (required) Other Supporting Document/s Brief description (100 characters maximum Permission form Upload File

Please upload your school report card and permission form in this section.

Evidence type: Select 'Other supporting documents'

Your request <u>must</u> be approved by your parent/guardian and school in order to be processed.



Enhanced Studies Team

Domestic Admissions

enhancedstudies@uq.edu.au +61 7 3365 2222













CRICOS 00025B • TEQSA PRV12080

